# **VOLUNTEER INFORMATION HANDBOOK** 23 Sept - 31 Oct 2006 Timber Creek NT

Stop The Toad Foundation (Inc)

www.stopthetoad.com

# **CONTENTS**

BACKGROUND	3
Aim of The Great Toad Muster	3
TOAD HISTORY	3
Toads in Australia	3
Toads in NT	3
Toads in WA (not yet thankfully!)	4
ABOUT TOADS	
CONTROL OF TOADS	4
Hand Collection	4
Traps	4
Fencing	5
Adults	5
Metamorphs	5
Tadpoles	5
Eggs	
WHAT WE'LL BE DOING!	6
Team Work	6
Our Activities	6
Work times	6
Base Camp – Timber Creek	7
Field Camps	
EXPECTED BEHAVIOUR	
GETTING TO TIMBER CREEK	7
Staying overnight in Kununurra	7
HEAD QUARTERS (HQ)	
ACCOMMODATION AND FOOD	8
YOUR RESPONSIBILITIES	9
FACILITIES AT TIMBER CREEK	9
HAZARDS	
YOU NEED TO BRING	10
DO NOT BRING	10
EMERGENCY NUMBERS	
WORKSITES AND PERMITS	11
EXTENDING YOUR STAY	
TRAVELLING IN WA	12
FURTHER READING ABOUT TOADS	
ACKNOWLEDGEMENTS	12
CHECKLIST	13

# BACKGROUND

The STOP THE TOAD FOUNDATION Inc is a non-government, non-profit organisation created to combat the imminent infestation of the Kimberley and other parts of WA by cane toads. We aim to protect our unique native fauna from this deadly introduced species and to protect our wonderful toad-free lifestyles.

# Aim of The Great Toad Muster

To undertake concerted control efforts at the time of year when toads are most vulnerable - at the end of the Dry season when they must congregate around remaining water bodies.



Graeme Sawyer holds a dead goanna found on the banks of Auvergne Lagoon during toad clearing operations.

# TOAD HISTORY

## Toads in Australia

Cane toads were introduced to Australia in 1935, in an unsuccessful attempt to control sugar cane beetles. "From an initial release of 3000 young toads near Gordonvale, near Cairns, they have now spread south to the Clarance River/Yamba area of NSW, colonise at least 50% of Queensland, have spread across the Top End of the Northern Territory and are heading for Western Australia" (DEH 2005).

The ISSG (Invasive Species Specialist Group) of the IUCN (World Conservation Union) has included the cane toad in the 'One Hundred of the World's Worst Invasive Alien Species' list (see link at further information).

## Toads in NT

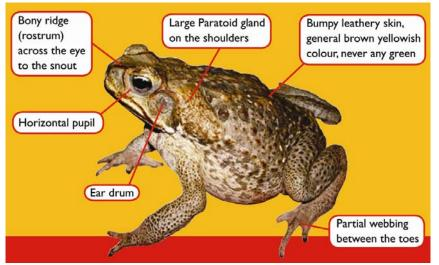
Toads arrived in the Northern Territory during the 1980's and hit southern Kakadu National Park in 2001, and reach as far south as Dunmarra (DEH 2005). Cane toads are said to be responsible for the extermination of Northern Quolls from parts of Kakadu and dramatically impact on goanna populations. They are known to cause deaths in a number of birds, fish, snakes, turtles, and crocodiles.

# Toads in WA (not yet thankfully!)

Our current knowledge indicates that cane toads are only 100 Km east of the Western Australian border.

The aim of The Great Toad Muster is to reduce their numbers and to push them back as far east as possible before the rains arrive and they are free to move westward once again. At its heart the plan is to create a 'buffer zone' in the most toad unfriendly parts of the NT and to drive the toads back each year until a biological king-hit can be found to put the toad genie back in it's bottle.

NOTE: Cane toads are a declared animal pest in WA and it is illegal to keep them or bring them into the State.



# ABOUT TOADS

#### Identification

Cane Toads are heavily built, with rough, warty skin and are generally 100-150 mm in length, but can grow up to 230 mm and over one kilo in weight. Cane toads' skin is usually dry and leathery, and in adult specimens, females have a blotched and smoother skin, while males are more uniformly coloured and are rough, like fine sandpaper.

Toads seeking refuge in hollow logs around a drying waterhole

#### **CONTROL OF TOADS**

#### Hand Collection

Hand collecting has so far proved to be the most effective method of collecting toads in large numbers. This will be the primary method employed during the Great Toad Muster. At this time of year water is at its lowest in this country and (being amphibians) toads must have it. So they can be found congregated in or near shallows of any remaining water at night. Now they are vulnerable.

#### Traps

Traps will be a major part of The Stop the Toad Foundation's offensive during the Great Toad



Muster. Traps have been constructed by school children across Western Australia and we will record toad numbers from each trap so the children and trap sponsors can monitor the success of their traps.

Traps are one way of collecting toads, and come in many designs. The basic premise relies on a light powered by battery and solar panel, the light attracts bugs, which in turn attract toads to feed on them, and hopefully becoming entrapped in the process. Toads are then removed from these traps, placed in plastic bags and gassed.

Trapping does not catch all toads, but is used to augment hand collection methods and can assist in both early-warning and mop-up operations.

# Fencing

The erection of toad fences may be used in a number of ways, with different aims. Many are worthy of experimentation and some are being evaluated during the course of The Great Toad Muster. eg. The use



of short, low fences placed around large waterholes to deter the movement of toads back into areas which have already been cleared.

#### Adults

Toads are picked up and placed in a plastic bag. Later they are sexed, counted, measured and then killed using  $CO_2$  (carbon dioxide gas)(currently the most humane method available). A small net can be used if the toad is heading into water. A little experience will show you the best way to catch and pick up toads.

Toads seeking refuge in hollow logs around a drying waterhole

#### Metamorphs

These are tiny toads which have just emerged from the water and are harder to catch. These guys are active by day, and quite numerous, also quite challenging to collect due to their small size and speed. When caught these can also be bagged and gassed.

#### Tadpoles

Cane Toad Tadpoles are also quite distinct from native tadpoles, and are collected using nets. The tadpoles often group together and form a dark (black) mass on the water surface.

#### Eggs

Eggs/spawn occurs in the shallows of waterholes and slow flowing creeks and is like sticky and gelatinous string. It is quite distinctive from native frog spawn. They can be collected by hand or using a net.



#### Euthanasia

In keeping with the ethics of humane animal treatment and in accordance with standards set by the Department of Environment and Conservation (formally CALM) all toads will be treated humanely and euthanised using  $CO_2$  (carbon dioxide) gas. At no time are toads to be used for cricket or golf or killed or maimed in any other way.

A toad in the hand, is one less in the bush.

#### WHAT WE'LL BE DOING!

We will be out in the bush at water holes doing multiple, consecutive nights "toadbusting". This means repeated busts on the same water hole over a number of nights. This has been shown to effectively remove cane toads from a local area. We'll be doing other activities during the day and saving the most fun – toad busting for the night - when adult toads are active.

## Team Work

All field work will be undertaken under the supervision of team leaders. Team leaders will be experienced in this country and have First Aid qualifications. Most teams will move about the country in 4WD vehicles.

# **Our Activities**

These will be varied. Generally most toad control work will be undertaken at night, however some daytime work will be required to provide surveillance, set traps out, erect barrier fencing, and search for spawn and tadpoles. It's also during the day when sightseeing and bird watching will be at their best.

We anticipate that activities will be around 3-4 hours during the day, and 3-4 hours at night, depending on the level of toad activity. Most participants can expect to work both a daylight and a night-time shift.

How shifts are taken will depend on a range of variables, but will be clarified at the beginning of each field shift. Participants should expect to walk up to 6 Km per day. This could be along rocky creek lines or around flat floodplain billabongs. Safety will be of the highest priority to all team members.

Remote field camps will be established at the longer distance water holes. These field camps will be where teams stay over night for consecutive 'toadbusting' nights.



An example of catching cane toads in the field, note the long sleeves, and pants, head torch, spot light, backpack/water carrier and captured toad. Note the toad has 'blown up' it's body to make itself look larger.

#### Work times

Day work is best carried out during the early hours before it gets too hot, with night time work starting after dinner. Travel to night toad busting sites will happen before it's dark, to allow teams time to familiarise themselves with the habitat, and for safer travel.

#### Typical timetable for Great Toad Muster activities:


Day time: travel, reconnaissance, surveying new areas, setting up and breaking down barrier fencing, clearing toads from pugs, and any other work required.

Evening/night time: travel, assess sites, toad bust waterbodys, process toads

Around camp: toad processing & data collection, radio schedules, fun stuff, cooking,

Around office: helping out with administrative tasks

Number of hours: 4-8 hours a day



#### Base Camp – Timber Creek

The base camp in Timber Creek is located at the Timber Creek Gunamu Tourist Park (a gorgeous location) will be in swags, stretcher beds, tents and mozzie domes but has hot and cold showers, shady camp sites, washing machines, and a swimming pool (the only place to safely swim - see section on Crocodiles). There will be occasional air-conditioned dongers available for anyone who is feeling the heat. Timber Creek does have a small supermarket and a pub (both with limited selections) within easy walking distance.

#### **Field Camps**

Field camps will be basic, with camping in swags (or stretcher beds) and mozzie domes. Cooking will be on gas stove or campfire and food will be provided. It is important to maintain good personal hygiene while in camp eg. Toileting and handling cane toads - wash your hands regularly. Cold showers are likely to be

available, along with a small pit loo. Field camps will be 'dry' ie. a no alcohol policy applies. Contact will be maintained with HQ through daily radio schedules, emergency communications will rely on satellite phones.

## EXPECTED BEHAVIOUR

Whether you are there for a couple of nights or the full duration of the Muster, you will be part of a team and respect for others will be an important ingredient for all participants to bring to the mix. Alcohol and field work do not mix so social drinking must be confined to times when it will not impair your work abilities. Bring some ways of amusing yourself. There will be some forms of entertainment provided. If you have any problems or concerns relating to safety, food, health, or other people you should always let the Personnel Coordinator know. Anybody displaying anti-social behaviour, undertaking illegal acts or breaking the stated Muster rules, will be asked to leave.

#### GETTING TO TIMBER CREEK

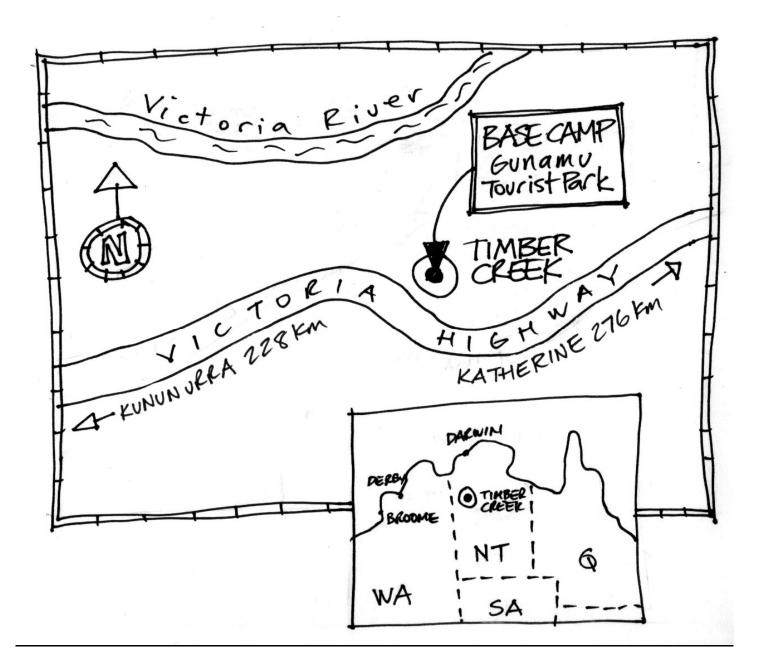
- **Driving** The Victoria Highway is a sealed two lane highway linking Katherine in the NT and Kununurra and Broome in WA. By car from Katherine to Timber Creek takes around 3 hours, and Kununurra to Timber Creek around 2½ hours.
- **Car Pooling** if you can offer a lift or require a lift please discuss when you register.
- **Bus** The Greyhound bus service passes through Timber Creek daily. They leave Kununurra daily at 9:45 arriving in Timber Creek 2.5hrs later. They leave Timber Creek for Kununurra daily at 16:10 (NT time) arriving in Kununurra at 17:15 (WA time). Cost \$53 each way. Greyhound also travel to Timber Creek from Darwin (cost \$130) www.greyhound.com.au
- Northern Air Charters also do regular flights between Timber Creek and Darwin.
- Flying Qantas fly into Kununurra on Saturdays, fly out Sunday. SkyWest fly Monday, Tuesday, Wednesday, Thursday and Saturday. Discounts are being sought so please contact Lisa for further information.
- **Pick-ups** shuttle services will be running every few days from Kununurra so contact the Personnel Coordinator with flight details. Please discuss when you register.

## Staying overnight in Kununurra

Hotel Kununurra 08 9168 0400 reservations@hotelkununurra.com.au Big Boab Budget International 08 9168 1411 <u>bigboab@wn.com.au</u>

## HEAD QUARTERS (HQ)

Timber Creek is a very small place so finding us won't be a problem. Look for signs directing you to HQ.



#### ACCOMMODATION AND FOOD

- Once you arrive in Timber Creek, accommodation is provided in the form of a shady tent or powered caravan site (bring your own caravan), beds are swags, stretchers or a foam mat. Please bring your own if possible, or at least sheets - a queen size doona cover acts as a good wraparound in this weather, pillows etc
- Remote field camping may occur for up to four or five nights at a time (All field camps will be camping only, caravan access will not be available).
- Food will be provided, please let us know if you have any special requirements. Meals will be simple.
- The Timber Creek Gunumu Tourist Park also has a small pool and spa for cooling off after a hot day in the field.
- Will you celebrate a birthday or wedding anniversary or the like while with us? Please let us know when you register, so we can all celebrate together!

# YOUR RESPONSIBILITIES

All persons are required to help with domestic duties. Daily duties such as cooking, washing up and general organisation are the responsibility of all involved.

Please inform us of any medical condition or special needs you may have

## FACILITIES AT TIMBER CREEK

Timber Creek has some service facilities for basic needs.

- There is a Health Clinic 4 km from our Base Camp. They do not act as a pharmacy, so you will need to bring all drugs required for the duration of your stay.
- There is a small supermarket, a hotel (with cold beer & counter meals). There is a garage with a resident mechanic.
- Pay phones are available and only Telstra **CDMA mobile phones** operate. It is advisable to bring your own supply of stamps.
- There is an internet café at the shire office. We hope to be able to make the HQ computer available at allocated times also.

# HAZARDS

#### Climatic conditions

September and October see rising temperatures in this region, with temperatures during the day, routinely in the high 30°s, and nights in the low to mid 20°s. Humidity is generally low during the day, and increasing overnight to be somewhat muggy and uncomfortable. Rain is possible at this time of the year.

While this may seem ideal from a southern winter perspective, it's important to note that dramatic changes in climate can leave you feeling drained, fatigued and generally unwell. It's important to take your first few days easy and not to overdo it, and drink heaps of water to stay hydrated. It will also be dusty with plenty of flies, so be prepared.

**Dehydration**. This is a hot and dry climate. It is vitally important to drink constantly during the day to stay hydrated, the rule of 2L per day, can be as high as 6 – 8 litres a day depending upon the level of activity you undertake. It will be important for you to be aware of the symptoms of dehydration and heat illness and look for them in both yourself and your team mates.

**Crocodiles.** This is Saltwater Crocodile (*Crocodilus porosus*) country, and as such great care needs to be taken around ALL water bodies. The only swimming allowed will be in the pool at the caravan park – **no exceptions**. More information about Crocodiles will be provided during your orientation.

**Snakes**. Many venomous snakes inhabit this area. Do not attempt to catch or kill any snake you see, as this is when the vast majority of bites occur. Due to the remote nature of our work, avoidance is the key. Carry an elastic bandage in your backpack or pocket at all times (will be provided). First aid for snake bite will be covered in more detail during your orientation.

**Mosquito-borne diseases.** Due to our proximity to waterways, mosquitoes will be present and active. Ross River Fever, Murray River Encephalitis, Barramah Forrest virus and Kunjin virus are known to be present in the area. It is strongly recommended you take precautions to avoid mosquito bites.

**Toads**. Cane Toads have toxic secretions, which can cause irritation and potentially death (if eaten), with this in mind, it is important to maintain high hygiene levels and wear gloves when dealing with toads and

be highly aware of keeping your hands away from your face especially. We will supply latex gloves for handling toads. Please advise us if you have a latex allergy.

**Allergies**. If you suffer from hay fever, due to the dry and the dust and potential flowering of plants, you may need to bring lots of your hay fever medication. If you suffer from food allergies please discuss this with staff, as it will be difficult to source food products which don't contain wheat or nuts, for example.

**Conjunctivitis**. Another condition that may arise is dry or infected eyes (especially if you are not acclimatised to the local conditions). You may wish to purchase some artificial tears or antibiotic eye drops, if you know you are prone to this condition.

**Fire.** This is a highly flammable landscape. While fire is used at as a land management tool, this is the wrong time of year for landscape size fires. Great care needs to be taken with the use of camp fires, with no fires allowed during total fire ban days. Fires will only be lit in designated areas, and mainly for cooking.

BRING ALL MEDICATIONS YOU MAY NEED WITH YOU Notify staff of any condition from which you suffer and any special storage required for medications eg. refridgeration

# YOU NEED TO BRING

- You will need to supply your own bedding as sleeping is in swags and/or compact camp stretcher.
- A small backpack is useful to carry water, lunch and other supplies.
- A mozzie dome or tropic screen is more comfortable to sleep in than a tent, and allows for great views of the stars as you drift off to sleep.
- Long sleeves and pants are preferred to keep the sun off, a wide brimmed hat and sturdy shoes are required. Old runners are ideal for work around muddy waterholes.
- A head torch is necessary in many situations and will be useful both in camp and in the field. We will supply AA, and AAA batteries for field work.
- If you have any special dietary requirements please talk to our staff before departing your home location, so arrangements can be made. Due to the remote location, it will be difficult and nearly impossible to fulfil some requests, and you may need to be flexible or bring highly specialised items with you.
- Your medicines and any personal items you might require during your time with us.
- Lock up storage for valuables may be limited so don't bring unnecessary valuable items. Contact staff for more information if required.

# DO NOT BRING

- Dogs or other pets
- Illegal drugs
- Offensive material

#### EMERGENCY NUMBERS

Ensure your family and friends know where you are. Leave them with the following emergency contact numbers in case they need to contact you – these are also available on the www.stopthetoad.com website.

These numbers should be used ONLY IN CASE OF EMERGENCY.

- 0427 080 594 and
- 0429 777 759
- Fax: to be advised.

Timber Creek Police Station (only if unable to get through on the number(s) above and the situation warrants Police assistance) 08 8975 0733

# WORKSITES AND PERMITS

Our activities are governed by the requirements of landholders and various legislation. Please note that neither guns nor dogs are allowed onto Auvergne Station or in the Gregory National Park.

# Timber Creek Township

Is situated 285 Km west of Katherine, NT, and 232 Km east of Kununurra, WA. Cane toads were first found here during the 2005-06 wet season.

## Auvergne Station

Pinkerton Range, Whirlwind Plain and East and West Baines Rivers.

Much of our work will be carried out on Auvergne Station. This is a commercial cattle property, and it is a requirement of management that all visitors undergo an induction and agree to a range of operating conditions while on the property.

STTF has agreed to operate within these conditions and provide an induction for all volunteers. This induction will be undertaken prior to your first posting to Auvergne. Most of the work undertaken here is on the Whirlwind Plain and mostly over relatively flat ground, but it is quite dry and dusty, with sparse shade. As this is a working station, cattle must not be disturbed, and a lookout maintained for crocodiles, wild pigs, buffalo and cattle.

## Gregory National Park

Gregory National park is bounded by the Victoria River to the North, Auvergne Station to the West and the township of Timber Creek and Aboriginal Land to the east and south. A permit is required from the Northern Territory Parks and Wildlife Service to take fauna from a national park. You will be asked to fill in such permit applications as required if you are allocated to this area. If you are a photographer, a permit is also required to use any images of the park commercially.

## Aboriginal Land

A permit may also be required to work on the aboriginal land which surrounds the Timber Creek township. There should be a number of Aboriginal groups and people working as part of The Great Toad Muster and this provides an opportunity for cross cultural exchange. The organisers aim to provide some information on cross-cultural communication as part of induction to The Great Toad Muster. This will be detailed further during your orientation.

# EXTENDING YOUR STAY

Got more time up your sleeve? This is a great place to visit, close to Katherine and Kakadu NP. Those with a four wheel drive, might like to consider a visit to the southern sections of Gregory National Park, adjacent to Timber Creek. Self drive or commercial tours are available to all major locations.

Further information can be found at the following web sites or the NT Tourism Office in your state.

Kakadu National Park http://www.deh.gov.au/parks/kakadu/index.html

Info about tourism in the Katherine Region (which includes Timber Creek) <a href="http://www.krta.com.au/">http://www.krta.com.au/</a>

General NT tourism site http://www.travelnt.com/en/

NT Parks and Wildlife Commission for info about Northern Territory National Parks <u>http://www.nt.gov.au/nreta/parks/</u>

# TRAVELLING IN WA

Kununurra tourist information http://www.kununurratourism.com/en/default.htm

Broome tourist information http://www.broomevisitorcentre.com.au/broome.asp

# FURTHER READING ABOUT TOADS

The Federal Governments listing of Cane Toads as a 'Key threatening process' <u>http://www.deh.gov.au/biodiversity/threatened/ktp/cane-toads.html</u>

A range of documents about cane toads and other feral animals <u>www.feral.org.au</u>

A range of information on invasive species from the IUCN <u>http://www.issg.org/index.html</u>

IUCN info page on Cane Toads <u>http://www.issg.org/database/species/ecology.asp?si=113&fr=1&sts</u>=

#### **ACKNOWLEDGEMENTS**

Special thanks to Gregory National Park staff for supplying guidance via the Devils Claw Festival documents, and the community of Timber Creek for their invaluable assistance.

Photos: Derek Monks and Karen Rusten.

# CHECKLIST

Swag. П

- Bed clothes and pillow.
- Mosquito net/Tropic screen.
- 1 backpack or similar
- Daypack or small backpack for carrying lunch, water and equipment
- Water bottle(s) for in the field
- light coloured protective gear (long sleeved shirts, long trousers) Clothing П
  - hat
  - sturdy footwear
  - Personal gear (include sunscreen, lip balm and insect repellent, toiletries)
- Medical/special requirements (enough for the duration of your stay and a little longer). Camera (optional)
- Sock protectors (to keep those pesky seeds out of your socks)
- Fishing gear (optional keep it compact/light)
- Head torch (spotlights will be provided)
- Swimmers (swimming in the pool ONLY, this IS croc country)
- A mozzie net (hat type) is good of a night time and fly net for the day.
- Sense of humour (essential)
- Talked to staff about any special food requirements П
- Talked to staff about medical matters including storage of medications
- Your best jokes
- A couple of good books.

# If you don't have some stuff, talk about it with STTF staff BEFORE you leave home. We may be able to provide what you need.

If you have any further queries please don't hesitate to contact. Lisa Brideson ph 0423 916 879 (0427 080 594 after Sept 18) Email: lisa@stopthetoad.com

STTF (Perth) ph 089420 7266 Email: info@stopthetoad.com



"Hope to see you here."